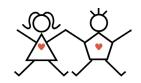
Predicted national curriculum tests



Key stage 1



Mathematics

SET 7 - Paper 1: arithmetic

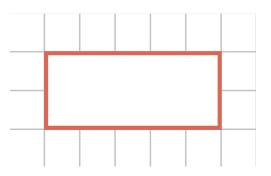
Full Name	
School	
Date	

Total Marks



Instructions:

- 1. You **must not** use a calculator to answer any questions in this test.
- **2**. It is expected that the test will take approximately 20 minutes to complete, but it is not strictly timed.
- **3**. Work as quickly and as carefully as you can.
- **4**. For each question follow the instructions and write your answer in the box as shown in the below picture.



- 5. If you need to do working out, you can use the space around the question.
- **6**. The number under each circle at the side of the page tells you the maximum number of marks available for each question.
- 7. If you cannot do a question, go on to the next one. You can come back to it later, if you have time. If you finish before the end, go back and check your work.

Symbols used:



Go to the next page.



Do not turn the page until told to do so.



Stop working and await instructions.

piacademy.co.uk



1	8 + 9 =	
		1 Mark

2	27 - 5 =	
		1 Mark



3	26 – = 8	
		\bigcirc
		1 Mark

4	46 + 6 =	
		\bigcirc
		1 Mark



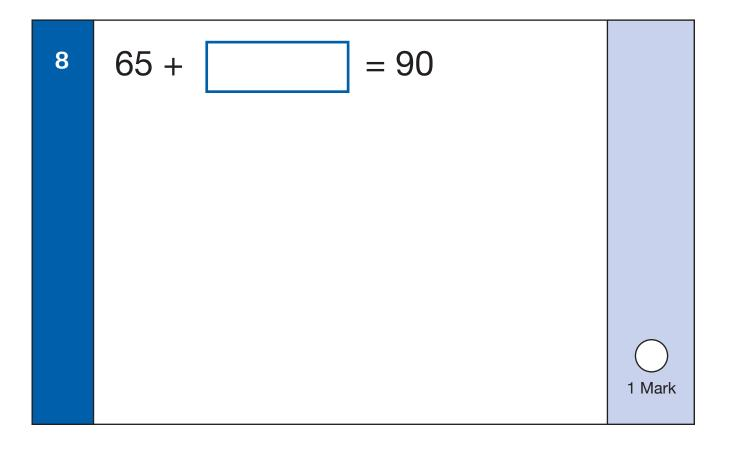


5	8 + 4 + 5 =	
) 1 Mark

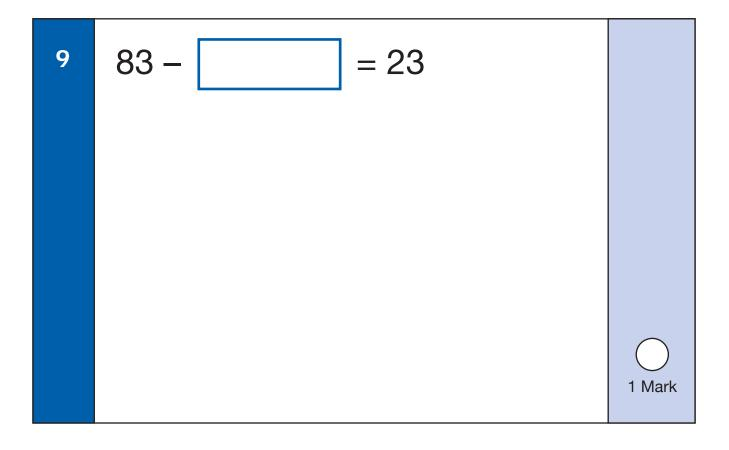
6	5 × 8 =	
		1 Mark



7	2 x 15 =	
		O 1 Mark








10	30 + 40 + 30 =		
) 1 Mark	







12	7 x 10 =	
		O 1 Mark





13	52 + 40 =	
		1 Mark

14	16 ÷ 4 =	
		O 1 Mark



15	58 + = 75	
		\bigcirc
		1 Mark

16	55 + 42 =	
		\bigcirc
		1 Mark



17	7 x 9 =	
		1 Mark

18	$\frac{1}{4}$ of 28 =	
) 1 Mark





19	66 + 16 =	
		\bigcirc
	1	Mark

20	120 ÷ 10 =	
		1 Mark

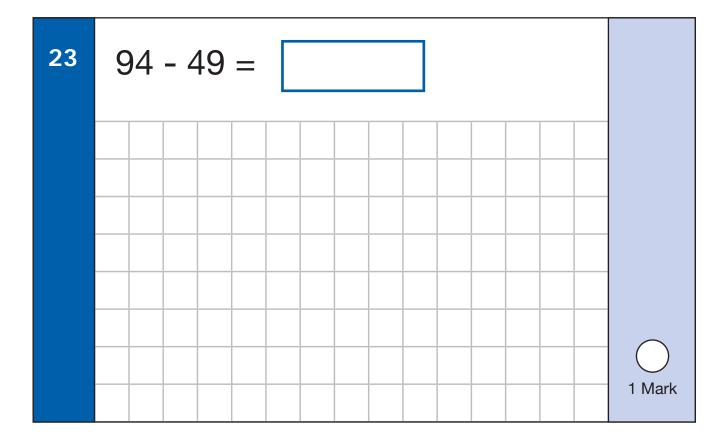




21	88 ÷ 8 =	
) 1 Mark

22	$\frac{1}{3}$ of 21 =	
) 1 Mark





24	$\frac{1}{2}$ of 26 =	
		1 Mark





